

Journal of Ayurveda and Integrated Medical Sciences

www.jaims.in



In to to

Pharmaceutico- Analytical Study of Abhra Sindoora

Dr. Jyothi B,¹ Dr. M.V. Sobagin,² Dr. M.C. Patil³

¹Post Graduate Scholar, ²Professor, ³Principal & H.O.D, P.G. Dept. of Rasashastra & Bhaishajya Kalpana, Shri D.G.M. Ayurvedic Medical College and Hospital, Gadag, Karnataka, INDIA.

ABS<u>TRACT</u>

Background: Abhra Sindoora^[1] (ABS) is a unique Rasa Yoga with having more potent and indication in Tridoshahara, Swasa, Kasa etc. It is one of the important classical Kupipakva Rasayana containing Hingulotha Parada (purified mercury), Shuddha Gandhaka (purified sulfur) and Dhanyabhraka in 1:1:1 proportion. Aim: Pharmaceutico-Analytical study of Abhra Sindoora. Materials and Methods: Hingulotha Parada (purified mercury), Shuddha Gandhaka (purified sulfur) and Dhanyabhraka are used to prepare Kajjali and lavigated with Vatankura (leaf buds of Ficus bengalensis), Swarasa (juice) and Arka (Calotrapis procera) ksheera (milk). This Kajjali is processed by Kupipakva method. Results & Conclusion: The current trend in applied instrumental medical research encourages good medical practice, clinical and research based drug analysis. The main aim of analytical study is to find out working standards for the formulations and safe use of therapeutics. Abhra Sindoora was prepared in 48 hours with 28% yield. It was also characterized by using modern instrumental analysis like XRD, SEMEDX, EDXRF, FTIR and PARTICLE ANALYSIS. The SEM analysis evaluated that prepared Abhra Sindoora has particles in nanometers, least being 14.87nm. SEMEDX study confirmed the presence of C, O, Si, S, K, and HgM. XRD study confirmed the presence of Hg_{3.00}S_{3.00} in hexagonal crystal system. The EDXRF analysis evaluated the presence of K, Ca, Ti, Mn, Fe, S, Br and Hg. FTIR analysis shows organic compounds with functional groups like secondary amines, Nitro, Carboxylic acids, Bromine, Esters, Alkines, and Iodides etc.

Key words: Abhra Sindoora, Kupipakva Rasayana, XRD.

INTRODUCTION

Today man has achieved high peaks in the field of medicine with the development of various techniques. However Ayurveda, the ancient Indian system as medicine which has its roots in Vedas is still enjoying high profile in serving mankind. Indian alchemy developed a wide variety of chemical processes for the transmutation of metals and

Address for correspondence:

Dr. Jyothi. B

Post Graduate Scholar, P.G. Dept. of Rasashastra & Bhaishajya Kalpana, Shri D.G.M. Ayurvedic Medical College and Hospital, Gadag, Karnataka, India.

E-mail: jyothicaf@gmail.com

Submission Date: 07/08/2018 Accepted Date: 24/08/2018



preparation of elixir of life, in which mercury occupied a prime position. The literature of Rasashastra is perceptibly voluminous and methodical in the presentation of a variety of processes whose number is exhaustless. Of these processes, Kupipakva Rasayana deserves special mention because of its minimal dosage, augmenting effect and long lasting potency. Parada Kalpas are said to be of 4 types viz. Khalvi, Parpati, Kupipakva and Pottali Rasayanas. Among these, Kupipakva Kalpas play a major role and is said to be more potent and quick acting when compared to Khalvi and Parpati Kalpanas. [2] Kupipakva Rasayana is a unique pharmaceutical preparation where, the medicine is prepared in a Kupi (glass bottle) and the processing is done in the Valuka Yantra with the gradual increase of temperature. [3] Abhra Sindoora contains Hingulotha Parada (purified mercury), Shuddha Gandhaka (purified sulfur), Dhanyabhraka, Vatankura (leaf buds of Ficus bengalensis), Swarasa (juice), Arka (Calotrapis procera), Ksheera (milk) having therapeutic potential

ranging in diseases such as *Tridoshahara*, *Swasa*, *Kasa* etc. and also possesses *Rasayana* (rejuvenation) property. Until date, no reported studies are available pertaining to standardization of *Abhra Sindoora*. The main aim of analytical study is to find out working standards for the formulations and safe use of therapeutics. It was also characterized by using modern instrumental analysis like X-ray Diffraction (XRD), Scanning Electron Microscope coupled with Energy Dispersive Spectroscopy (SEMEDX), X-ray Fluroscence (XRF), Forier Transform Infrared Spectroscopy (FTIR) and Particle size Analyzer.

MATERIALS AND METHODS

Raw Materials

Krishnavajra Abhraka, Hingula and Gandhaka were selected according to Grahya Lakshanas (acceptable quality) as well as modern specifications. Vatankura (leaf buds of Ficus bengalensis) Swarasa (juice) and Arka (Calotrapis procera), Ksheera (milk) were collected from botanical garden of the institute. Also, Cow's milk, Kanji (sour gruel), Paddy were collected.

Equipments like *Khalwa Yantra*, *Urdhwa Patana Yantra*, *Sharava*, *Valuka Yantra*, Gas stove, Vessels, *Kupi* (glass bottle) coated with 7 layers of mud smeared cloth with capacity of 650 ml, etc.

METHODS

Abhraka Shodhana^[6]

2000 gms of *Abhraka* in stratified form was weighed. In a steel vessel, 3 liters of milk was taken with the help of a measuring cylinder. Large chips of *Raw Abhraka* were kept directly on stove using metal tongs till they became red hot (Figure 1). The chips of *Abhraka* were turned up and down with the help of metal tongs to give equal exposure of heat to both the surfaces. When the *Abhraka* chips became completely red hot in colour, they were plunged quickly into the milk with the help of metal tongs. After few minutes, the milk was separated by filtering it through iron sieve and soft pieces of *Abhraka* were collected in an iron pan to subject it for next *Nirvapa*.

This same method was followed for seven times. Then it was completely dried (Figure 2).

Dhanyabhraka^[7]

1800 gms purified Abhraka in powder form and 450 gms of Shali (unhusked) are tied in Kambala Vastra, and Pottali is prepared and soaked in Kanji for 3 days i.e. 72 hours. After 72 hrs the Pottali was removed from bucket and kept in an enamel tray. Later a larger steel vessel containing water was taken. Pottali was dipped in it and rubbed between palms protected by gloves. Every time the colour of water changes to deep black, another vessel with water was taken to give fresh media for the faster withdrawal of Dhanyabhraka. This process was continued till complete extraction of *Dhanyabhraka* occurred. This was confirmed by chafing the bag between hands and getting some hard particles inside, which were nothing but stones and tough particles of Abhraka. In total, 8-9 vessels were required to extract Dhanyabhraka completely in water. All the vessels were kept stable for overnight. The next day morning, the upper clear water in all the vessels was decanted till a streak of sedimented *Dhanyabhraka* appeared in it. Residue in all the vessels was collected in a steel vessel (50 lit capacity) and kept for evaporation. The mixture was stirred constantly to achieve drying rapidly. At last we got a lustrous black colored coarse powder of Dhanyabhraka (Figure 6).

Hingulotha Parada Nirmana^[8]

600gms of Ashodita Hingula was taken in a Khalwa Yantra, and finely powdered. 330 ml of Nimbu Swarasa was added to powdered Hingula and triturated uniformly at a rate of 30 strokes / min for 3 Yama / 7 Bhavanas and then allowed to dry in shade. Weight of dried Hingula powder after Bhavana was 650gms. Out of it, 600gms powder was placed in a earthen pot and another large sized earthen pot was placed over it inversely. Upper pot is made with an adjustment of Toyadhara. Sandibandhana was done with a cloth smeared with Multani Mitti and dried. Seven similar layers were applied after drying of the earlier cloth. Urdhwa Patana Yantra was kept over the Agni Chullika, Madhyamagni was given for 4 hrs

and then *Tivragni* was given for 2 hrs. On self cooling, the next day *Sandibandhana* was carefully removed and the two pots were separated. Mercury globules were collected from the upper pot by scraping with a plastic spoon and brush. *Parada* was filtered through double fold cloth to get clear mercury (Figure 4).

Hingulotha Parada Shodhana^[9]

360gms of *Hingulotha Parada* was taken into a porcelain mortar and 22gms of *Haridra Choorna* is added and rubbed well. On second Day, trituration was done by adding required quantity of *Nimbu Swarasa* after which *Parada* turns into fine molecules and becomes homogenous with the paste. Filteration was carried out after drying of the mixture. Finally the collected mercury was silvery white (Figure 5).

Table 1: Showing observations during *Samanya Shodhana* of *Parada*.

Hingulot ha Parada	Haridr a Choor na	Nimbu Swara sa	Saindha va Lavana	Shudd ha Parad a	Loss during Shodha na
360gms	22.5g ms	100ml	22.5gms	358gm s	2gms

Gandhaka Shodhana^[10]

Earthen pot was smeared with *Ghrita* and 3 liters of fresh cow's milk was poured, mouth of which was covered with a single layer of white cotton cloth and tied properly with a thread. 1kg *Gandhaka* was spread over the cloth uniformly and covered with *Loha Sharava*. Border of *Loha Sharava* was covered with sand and 1kg cow dung cakes were spread over the *Sharava* and fire was set with camphor. After *Swanga Sheeta* the pot was removed out from the pit and cloth tied over the mouth was removed. Granules of *Shodhita Gandhaka* (Figure 3) which were immersed in milk were separated, washed with hot water thoroughly and dried under shade. This procedure was repeated for 2 more times by using fresh cow's milk.

Abhra Sindoora Kajjali^[11]

It is a Sagandha, Saagni, Bahirdhooma and Kantastha Kupipakva Rasayana. Preparation containing 100gms Hinqulotha Parada and 100gms Shuddha Gandhaka (Figure 7) is made. Trituration is done upto *Kajjali Siddhi Laxana* is seen. After *Kajjali Siddha Laxana*, 100gms of finely Powdered *Dhanyabhraka* is added (Figure 8) and triturated for about 16 hours to get homogeneous mixture of *Abhra Sindoora Kajjali*. This is lavigated with 350ml of *Vatasringa* (leaf buds of *Ficus bengalensis*) *Swarasa* (juice) (Figure 12), 280ml of *Arka* (*Calotrapis procera*), *Ksheera* (milk) (Figure 10). The trituration was done for 6 hours each and then allowed to dry.

Figure 1: Pratapta Abhraka



Figure 2: Shodhita Abhraka



Figure 3: Gandhaka after Shodhana



ORIGINAL ARTICLE

July-Aug 2018

Figure 4: Hingula Mardana



Figure 5: Hingulotha Parada



Figure 6: Rubbing of Dhanyabhraka



Figure 7: Adding of Parada to Gandhaka



Figure 8: Adding of Dhanyabhraka powder to Kajjali



Figure 9: Arka Ksheera



Figure 10: Arka Ksheera Bhavana of ABS



Figure 11: Vata Sringa Kashaya



Figure 12: Adding of Vata Sringa Rasa to ABS



Abhra Sindoora by classical Kupipakva^[12]

The whole procedure of *Abhra Sindoora* is divided under 3 headings as follows:

- A. Purvakarma
- B. Pradhanakarma
- C. Paschatkarma

PURVA KARMA

Preparation of Kacha Kupi [13]

Amber coloured glass bottles of 650ml were taken. The bottles were cleaned and completely dried. At the base of the bottles, paste of Gopichandana was applied. A cloth smeared with Gopichandana measuring 6cms width and breadth was used to cover the base and then dried completely. A cloth smeared with Gopichandana measuring 116cms x 4cms length and breadth was covered in circles, starting from bottom of the bottle upto mouth of the bottle and was allowed to dry completely. Next day after complete drying, another cloth smeared with Gopichandana, having same measurement was applied over the previous layer. After completion of seven such layers, one layer of red clay is smeared. Later one more layer of Gopichandana smeared cora cloth is applied and kept for drying. In this way nine layers were covered over the surface of the bottle.

Filling of Abhra Sindoora Kajjali into Kacha Kupi^[14]

The lower 1/3rd of the *Kupi* was marked with the help of a scale and 225gms of *Abhra Sindoora Kajjali* was

slowly filled in to *Kacha Kupi* (Figure 13) with the help of a funnel and a glass rod.

Placement of Kupi in Valuka Yantra^[15]

A mud pot of conical shape with a measurement of 24cm height and circumference of 93cm at the top and 80cm at the bottom, and having a hole of 2cm at the centre of the bottom of the vessel was taken. Over the hole at the bottom of the mud pot, two Abhraka Patras with a width of 8cm and thickness of 0.5cm were placed. Over this, a thin layer of sand (2 Angula) was spread evenly and upon this, Kajjali filled Kupi was kept firmly and centrally. Remaining portion of the Yantra was filled with sand (18 kg) up to the neck of the Kupi.

Preparation of cork: A conical shaped cork made of very fine *Valuka*, Multani mitti, triturated with water for 5 hrs, with a length of 2 inches and width of 1.5 cm which could fit the mouth of the *Kupi* was made and hardened by placing over red hot coal.

PRADHANA KARMA

Preparation of Abhra Sindoora^[16]

The Kajjali filled Kacha Kupi kept in the Valuka Yantra was placed in the Agni Bhatti. Pyrometer (Figure 14) was properly placed i.e. 5-6cm away from the Kupi in Valuka Yantra and 4cm above the bottom of Valuka Yantra. Fuel was put into the Bhatti and Pooja was done with the chanting of 'Aghora Mantra'. Fire was set with the help of camphor and temperature reading was carried out with the help of pyrometer with a thermocouple for every thirty minutes. Kramagni Tapa was maintained according to classical reference. For the first 16 hours Mrudvagni was given i.e. temperature is maintained between 100°C-250°C. Next 16 hours Agni was gradually raised to Madhyamagni stage i.e., 250°C - 450°C. Tivragni was given for 16 hours i.e. temperature is maintained between 450°C-650°C and above. By this time Sindoora Siddha Laxana is observed and corking was done again. Heat was given for 8 hours for complete sublimation of product. Later the apparatus was allowed for self-cooling.

Table 2: Showing observations during the preparation of Abhra Sindoora (Figure 15-19)

Time Hrs	Temper ature °C	Observations
2 Mrudv agni starte d	157	No fumes inside <i>Kupi</i> , bottom of <i>Kupi</i> can be seen clearly with torch
4	208	No fumes are seen inside Kupi
6	225	Slight white fumes are seen inside Kupi
8	230	The fumes became dense, can't see the bottom of <i>Kupi</i> with torch.
10	252	Mild sulphur smell appreciated. Slight yellowish fumes +
12	258	Yellow fumes +
14	253	Sulphur smell +
16	260	Sulphur smell appreciated. Yellowish dense fumes +
18 Madh yama gni starte d	288	Strong sulphur odour appreciated.
20	326	Sheeta Shalaka is inserted inside Kupi. The Kajjali was little bit sticky in consistency
22	368	Dense <i>Gandhaka</i> fumes found. Bottom cannot be seen with torch
24	424	Yellowish particles deposited around the neck of <i>Kupi</i>
26	452	Blackish yellow colour fumes observed at bottom of <i>Kupi</i>
28	445	Black particles deposited around the neck of <i>Kupi</i>
30	462	Sheeta Shalaka inserted in Kupi. At this level liquefied Kajjali adhered - Kajjali is boiling.
32	458	Adhering of liquefied <i>Kajjali</i> at the mouth of <i>Kupi</i>
34	492	Deposition of <i>Kajjali</i> at the <i>Mukha</i>

Tivrag ni starte d		Bhaga
36	572	Sheeta Shalaka inserted - Kajjali started boiling
38	585	Hot <i>Shalaka</i> was inserted to clear the block. Black fumes observed with Sulphur smell.
40	600	Sheeta Shalaka is inserted and some adhered product is taken from the neck of Kupi. Mardhana is done in Khalwa Yantra, it was slight Sindoora colour.
42	595	Bluish flame of 2-4cm height at the mouth of <i>Kupi</i> was present. Block was cleared off.
44	605	Suryodaya Laxana +
46	645	Copper coin test was done. It was positive i.e. copper coin was kept over mouth of the bottle, the surface of the coin turned into grayish white in colour. No flames observed.
48	630	Preparation for corking - wood removed, <i>Valuka</i> surrounding the neck region of <i>Kupi</i> is removed. Corking is done with the help of <i>Gopichandana</i> smeared cloth. It took about 45 minutes. Fire is given after corking

PASCHAT KARMA

Removal of *Kupi* from *Valuka Yantra*, Breaking of *Kupi* and collection of *Abhra Sindoora*.^[17]

After complete cooling of the *Bhatti, Valuka Yantra* was removed out from the *Agni Bhatti*. Sand surrounding the *Kupi* in *Valuka Yantra* was carefully removed and then *Kupi* was removed. The mud smeared cloth layers of the *Kupi* were scrapped out with a knife. A jute thread dipped in kerosene was tied to the *Kupi* 2-3cm below the level of sublimated product and ignited. When the whole thread gets burnt off, wet cloth was wrapped around that. The bottle gets broken into 2 equal halves with a breaking sound. From the neck region *Sindoora* was collected as multiple blocks, because the product was very hard

to remove as a single block and was stored in a clean sterile container. (Figure 20 - 24)

Table 3: Showing weight of Abhra Sindoora

Total Wt. of	Wt. of	Wt. of ABS.	Yield
Kajjali	ABS	Residue	
225gms	59 gms	71 gms	26%

Figure 13: Kupi Bharna of ABSK



Figure 14: Placing of Pyrometer in Valuka yantra



Figure 15: Fumes inside Kupi ABS



Figure 16: Appearance of flame - ABS



Figure 17: Suryodaya Laxana - ABS



Figure 18: Copper Coin Test - ABS



Figure 19: Kupi Mudrana - ABS



Figure 20: Kupi after Swangasheeta - ABS



Figure 21: Kupi after scraping ABS



Figure 22: After breaking Kupi - ABS



Figure 23: Kantastha product of ABS



Figure 24: Abhra Sindoora powder



OBSERVATIONS

Hingulotha Parada Nirmana^[18]

Table 4: Observations during Hingulotha Parada

Initial weight of Hingula	Parada extracted	Agni given in hrs	Unburnt <i>Hingula</i> left in lower pot
600gms	360gms	6hrs	80gms

After 2 hours of heating, the bottom of the lower pot appeared red hot and Sulphur smell was observed near the junction of *Sandibandhana*. After *Swanga Sheeta*, when the *Sandibandhana* was opened, the mercury globules with the soot were found in the central portion of upper pot. Unburnt *Hingula* was found in the lower pot and weight of it was 80gms.

Abhraka Shodhana^[19]

As soon as the pieces of *Abhraka* were plunged in milk, typical 'hissing' sound was produced with dense fuming. Seething was seen in milk due to expulsion of water vapors. Temperature of milk was suddenly raised and its colour became slightly brown / whitish brown. After each *Nirvaka* the crammed structure of *Abhraka* was destroyed to form small pieces and particles due to increased brittleness. The colour of *Abhraka* becomes more black after each *Nirvaka*. Silver luster of *Abhraka* went on increasing after each *Nirvaka*. Observation of the process is presented in the following table.

ORIGINAL ARTICLE

July-Aug 2018

Table 5: Observations during Abhraka Nirvaka

Total weight of Krishna Vajra Abhraka	2000 gms	Average Time Duration for 1 Nirvaka	60 Minutes
Soditha Abhraka	1900	Total weight gain of wet <i>Abhraka</i> after 7 <i>Nirvapa</i>	2625gms (before evaporation)
Yield of Soditha Abhraka	95%	Average weight gain of <i>Abhraka</i> in wet stage per <i>Nirvapa</i>	90gms
Loss of Abhraka after Sodhana Procedure	100gms (5%)	Total loss of Gudagdha for 7 Nirvapa	7140
Average quantity of Godugdha per Nirvapa	3000ml (3 litre)	Average loss of Godugdha per Nirvapa	1020
Total time duration for 7 Nirvapa	420 min	Total used Godugdha for 7 Nirvapa	21,000ml (21 litre)

Dhanyabhraka^[20]

While rubbing the *Pottali*, initially rate of extraction of *Dhanyabhraka* remains at peak. But later it gradually tapers down which can be judged by the reduction in the size of *Pottali*, from time to time. At this stage one must switch on to fresh media instantaneously. Fine particles of *Dhanyabhraka* also remain entangled in jute cloth. So, completion of *Mardana* must be followed by removal of residue, achieved by soaking the jute cloth in water and collecting its sediments. This reduces the quantitative loss of *Dhanyabhraka*. Observations during this process are showed in the table 6

Table 6: Data of duration and yield during Dhanyabhrakarana

Duration (Days)	Shodhita Abhraka (gm)	Shali (gm)	<i>Kanji</i> (ml)	DAR yield	Loss (gm)	Yield %
4	1800	450	25000	1530	270	85

- 1. Duration of *Mardana* for complete extraction 6 hrs 30 min (390 min)
- 2. Duration of sedimentation 19 hrs 20 min.
- 3. Duration of evaporation 4 hrs 10 min.

Gandhaka Shodhana^[21]

All mud particles and dust which were present in *Gandhaka* was separated out over the cloth during the first procedure. *Shodhita Gandhaka* was of pale yellow colour with greenish tinge and shiny. *Shodhita Gandhaka* was in granular form and few were streak like, fully immersed in the milk. Few granules were seen floating on the milk. Table 7 & 8 shows the observations made during *Gandhaka Shodhana*.

Table 7: Observation during Gandhaka Shodhana.

Quantity of milk taken	No. of Vanopalas used	Weight of S taken	Weight of Shuddha S obtained	Time taken for Swanga Sheeta
3 liters	16	1000gms	855gms	4.5Hours
3 liters	17	855gms	805gms	4.0 Hours
3 liters	16	805gms	750gms	4.5Hours

Table 8: Observation of before and after *Gandhaka Shodhana*

Particulars	Before <i>Shodhana</i>	After Shodhana
Smell of milk	No smell	Smell of Sulphur
Colour of milk	White	Yellow
Colour of Sulphur	Yellow	Pale yellow

Preparation of *Kajjali* by adding *Parada* and *Gandhaka*^[22]

Bigger mercury globules were broken into smaller globules. *Rekhapurnata, Nirdhoomatva, Shlakshnatva* and *Varitaratva* tests were conducted and found positive. Other observations are listed in the table 9.

ORIGINAL ARTICLE

July-Aug 2018

Table 9: Observations during Kajjali trituration

Day	Observations				
1 st day	Bigger mercury globules were broken into smaller globules.				
	Yellowish colour of <i>Gandhaka</i> started turning into a slightly greenish tinge. Compared with Surfex Paint Acrylic Emulsion it is appreciated with Frost Green colour.				
	Mixture appeared in yellowish green colour and tailing of mercury was seen. Compared with Asian Paints Acrylic Emulsion / opcolite, it is appreciated with Vanctian Green - 262*				
	Mixture compared with Opcolite Super Acrylic Emulsion, it is appreciated with Moss Green* colour.				
	Mixture turning to greyish tinge with small shiny globules				
	Mixture appeared Greyish coloured between which yellow streaks were seen while triturating				
	Yellow streaks in the mixture reducing gradually.				
2 nd day	No mercury globules seen but shining was present. It is appreciated with Light Grey- 608^* in colour.				
3 rd day	Mixture appeared blackish grey coloured. It is appreciated with Chassis Grey colour.				
	Mixture appeared blackish coloured, shining particles were observed.				
4 th day	Mixture appeared black coloured.				
	Mixture of <i>Parada</i> and <i>Gandhaka</i> turned to soft smooth black compound.				
	Test of Kajjali Nishchandratwa was absent.				
	Tests of Kajjali i.e. Rekhapurnatva, Varitaratva and Shlakshnatva were absent.				
5 th day	Mixture became very soft & fine, while trituration of it was spilling out of the <i>Khalwa</i> .				
	Rekhapurnatva and Shlakshnatva were observed in the compound.				
6 th day	Kajjali was taken between wet thumb and index fingers and rubbed. Few shining particles of mercury were seen under bright sunlight.				

	Varitaratva test conducted for Kajjali, it showed partially positive.			
7 th day	Shining particles of mercury were reduced than before.			
	Rekhapurnatva, Nirdhoomatva, Shlakshnatva and Varitaratva tests were conducted and found positive. Light shining particles positive.			
8 th day	Nishchandratwa test for Kajjali was conducted. No shining particles seen when exposed to sunlight, Nishchandratwa test positive.			

Abhra Sindoora Kajjali [23]

Initially after adding powdered *Dhanyabhraka*, colour of *Kajjali* becomes blackish. After complete *Mardhana*, the *Kajjali* becomes black in colour. Total weight of *Abhra Sindoora Kajjali* is 294gm.

Bhavana to Abhra Sindoora Kajjali

During bhavana colour of Abhra sindoora kajjali looks ash in colour. After complete drying of Abhra sindoora kajjali total weight is 315gms. Total weight gain after bhavana is 21gms. Out of this, 30gms of Abhra sindoora kajjali is kept for Test.

Removal of *Kupi* from *Valuka Yantra*, Breaking of *Kupi* and Collection of *Abhra Sindoora*^[24]

The colour of the outer layer of the *Kupi* was orange brown in colour when removed from the *Valuka Yantra*. The whole block of *Sindoora* was grayish red shiny with smooth outer surface. No glass piece was seen along with the medicine. There was a collection of residue at the bottom of the bottle.

RESULTS

Table 10: Classical parameters for Analysis of raw Abhraka (AR) & Dhanyabhraka (DAR)

SN	Physical test	AR	DAR
1.	Varna	Krishna	Krishna
2.	Chandrika	Positive	Positive
3.	Rekhapurnatva	Negative	Negative

4.	Shlakshnatva, Mridutva	Light	Positive
5.	Varitara	Negative	Negative
6.	Unama	Negative	Negative

Table 11: Classical Parameters for Analysis of *Abhra Sindoora Kajjali* (ABSK) & *Abhra Sindoora* (ABS)

SN	Test	ABSK - Observations	ABS - Observations
1.	Sparsha	Smooth and soft.	Slakshna and Mrudu
2.	Gandha	Characteristic Smell.	Nirgandha
3.	Rekhapurnatva	When fine powder of Kajjali was rubbed between the thumb and index finger it entered the furrows of the fingers.	When the ABS was rubbed between the thumb and index finger it entered the furrows of the fingers.
4.	Varitaratva	When finely powdered Kajjali was carefully Sprinkled into a test tube containing water, Kajjali was floating on the surface of water.	When finely powdered ABS was carefully Sprinkled into a test tube containing water, it was floated on water.
5.	Nishchandratwa	Luster less i.e., No shining particles were observed.	There was no shining particle in the finely powdered ABS even when it was rubbed between

	thumb and index
	finger and made
	wet, observed in
	the bright
	Sunlight.

Modern Parameters

Table 12: Organoleptic characters of AR, DAR, ABSK, & ABS

	Colour	Odour	Touch	Taste
AR	Shiny- grey	Odorless	Amorphous	Tasteless
DAR	Shiny- grey	Odorless	Amorphous	Tasteless
ABSK	Jet black	Sulphur smell	Amorphous	Astringent
ABS	Vermilion	Odorless	Amorphous	Tasteless
AR - Raw Abhraka, GR - Gandhaka Raw, HR - Hingula Raw, DAR -				

Dhanyabhraka, **ABSK** - Abhra Sindoora Kajjali, **ABS** - Abhra Sindoora.

Table 13: Results of qualitative and quantitative comparative analytical study of AR, GR, HR, DAR, ABSK & ABS.

Contents	AR	GR	HR	DAR	ABSK	ABS
P ^H Value	3.45	4.5 3	4.9 4	4.77	4.71	4.08
Ash Value	BDL	BDL	BDL	84.00 %	27.00 %	BDL
Acid insolubl e ash	BDL	BDL	BDL	30.00 %	15.00 %	BDL
Water soluble ash	BDL	BDL	BDL	22.00 %	11.75 %	BDL
Loss on drying	3.00 %	0.3	0.4	BDL	1.00%	2.00

ORIGINAL ARTICLE

July-Aug 2018



AR - Raw Abhraka, **GR** - Gandhaka Raw, **HR** - Hingula Raw, **DAR** - Dhanyabhraka, **ABSK** - Abhra Sindoora Kajjali, **ABS** - Abhra Sindoora.

Table 14: Showing XRD Results of raw Abhraka

Sample	Compound Name	Chemical Formula	Crystal System
	Silicon dioxide	O ₂ Si ₁	Hexagonal
AR	Nonapotassium Oxoferrate	Fe₂K ₉ O ₇	Cubic
Iron oxide		Fe₂O₃	Tetragonal

Table 15: XRD Results of Dhanyabhraka

Sample	Compound Name	Chemical Formula	Quantitative Results
	Silicon dioxide	O ₂ Si ₁	82%
DAR	Nonapotassium Oxoferrate	Fe₂K ₉ O ₇	0.00%
	Iron oxide	Fe ₂ O ₃	18%

Table 16: XRD Results of Abhra Sindoora Kajjali

Sam ple	Compound Name	Chemical Formula	Crystal System	Quantit ative Result
ABS K	Sulphur			75.4%
,	Annite	$Si_{5.10}AI_{6.90}Fe_{6.00} \\ K_{1.98}Na_{0.02}O_{24.0} \\ 0$	Monoc linic	22.5%
	Mercury Sulfide (1/1)			1.6%
	Mercury Sulfide-Hp			0.5%

Table 17: XRD Results of ABS (Abhra Sindoora)

Sampl e	Compoun d Name	Chemica I Formula	Crystal System	Quantitativ e Result
ABS	Cinnabar	Hg _{3.00} S _{3.0}	Hexagona I	100%

Table 18: Comparative EDXRF Results of AR, DAR, ABSK & ABS.

AR			DAR		ABSK		ABS	
Elem ents	С%	N %	С%	N %	С%	N %	С%	N %
К	15.6 3	15.6 3	14. 38	14. 38	6.62	6.62	0.7 1	0.7 1
Ca	0.64 2	0.64 2			0.66	0.66	0.0 3	0.0 3
Ti	3.23 0	3.23 0	3.2 01	3.2 01	0.81 6	0.81 6	0.0 8	0.0 8
Mn	0.47 7	0.47 7	1.1 89	1.1 89	0.29 9	0.29 9	0.0 05	0.0 05
Fe	79.1 6	79.1 6	79. 22	79. 22	11.2 68	11.2 68	0.1 08	0.1 08
Cu	0.05 19	0.05 19	1.2 32	1.2 32	0.09 3	0.09 3	0.0 0	0.0 0
Zn	0.37 84	0.37 84	0.7 76	0.7 76	0.00	0.00	0.0 0	0.0 0
S	0.42	0.42			53.8	53.8	64. 8	64. 8
Br	0.00 56	0.00 56			1.41	1.41	2.0 32	2.0 32
Hg	0.00 13	0.00 13			25.0 4	25.0 4	32. 27	32. 27
oo/ o								

C% - Concentration%, N% - Normalized%

Table 19: SEM-EDX Results of ABS (Abhra Sindoora)

Elements	Weight%	Atomic%
СК	12.80	51.05
ОК	4.78	14.30
Si K	0.77	1.31
SK	11.02	16.47
HgM	70.64	16.87

Table 20: Results of FTIR Peaks of ABS (Abhra Sindoora)

Sample Peak Frequency Cm ⁻¹	Standard Peaks Frequency Cm ⁻¹
3961, 3923, 3598, 3509, 3281	4000 - 3200
3281,1652,983,782,689	3200 -1500

Table 21: Particle Size of ABS (Abhra Sindoora)

Name of the Sample	Particle size Range		Mean Particle Size
ABS	Diameter at 10%	7.25 μm	14.87μm
	Diameter at 50%	14.87 μm	
	Diameter at 95%	23.59 μm	

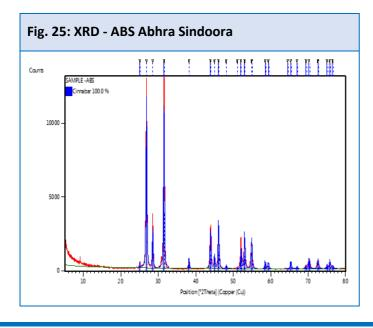


Fig. 26: Quantitative Results

Fig. 27: FTIR report of ABS Abhra Sindoora

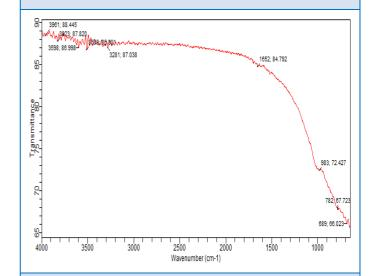

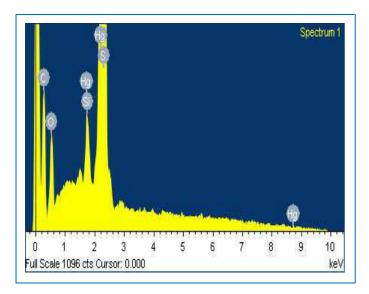


Fig. 28: SEM - EDX - REPORT OF ABS





DISCUSSION

Pharmaceutical Study

The heat resistance properties and stratified structure of Abhraka persuaded the Acharyas to follow mainly Nirvapa for Abhraka Shodhana as Shodhana is described before any kind of use of Abhraka either in Dehavada or Lohavada i.e. for Dhanyabhrakarana. So the main purpose of Shodhana of Abhraka is removal of both water soluble impurities and destruction of stratified structure of Abhraka by converting it to a granular form especially before Dhanyabhraka. Godugdha is known to be a weak acid which plays an important role in the structural changes in Abhraka as well as impose their properties on it. During 1st Nirvapa, at 1st and 2nd stage Abhraka showed a colour change of silver black colour. During 6th and 7th Nirvapa, at 1st stage Abhraka showed golden black colour and at 2nd stage showed silver black colour. After each Nirvapa, the crammed structure of Abhraka was destroyed to form small pieces and particles due to increased brittleness. Colour became black and silver luster of Abhraka kept on increasing. Yield of Shodhita Abhraka was 95%. Loss may be because of flying of particles immediately after Nirvapa and light weight of fine particles. Also, loss occurs during decantation, filtering and also during evaporation.

Dhanyabhrakarana is a unique process described only for *Abhraka*, named after the use of *Dhana* i.e. unhusked rice in its preparation.

Interaction between the solid and the liquid media is described by explaining the role of *Amla Rasa* through Tiksna, Jarana and Ksalana properties supported by its pH indicating its acidic nature and validating the earlier explanation. While Dhana due to its structural ability acts as a doer in this process; its external jagged surface grates the soften Abhraka into coarse powder form. The pressure of the hands enhances this process by increased friction and increased area of exposure by the movement of Pottali. The pores of jute bag prove to be a perfect sieve, yielding and expelling out the standard sized particles of Dhanyabhraka. Yield of Dhanyabhraka is 85%. Loss of Abhraka may be due to remaining impurities and hard particles of Abhraka in the Pottali and loss of particles during decantation of water and evaporation.

Extraction of Mercury and *Hingula* yielded 60%. The reason of loss may be due to mercurial vapors escaping out during the procedure. During the purification of sulphur, 25% of loss was observed.

In Kupipakva Rasayana the heating pattern plays an important role to obtain a quality product. As per classic text, Kramagni is adopted during the process. The heating pattern was divided into three stages Mridhuagni (120°-250°) Madhyamagni (250°-450°) Tivragni (450°-650°). The first stage of heating represents the melting of Abhra Sindoora Kajjali, whereas in second and third stage boiling of Abhra Sindoora Kajjali and sublimation of the product towards the neck of the Kupi was evident. Various tests like blue flame test, copper coin test, Sheeta Shalaka test were conducted to confirm the absence of free sulphur. Testing of the product collected at the neck was also done to ensure proper formation of compound. Self pooling of Kupi was ascertained before procuring the product as it has a major role to play in recrystallization.

Analytical Study

The *Abhra Sindoora* particle size is 14.87nm, the particle size reduces significantly which may facilitate the absorption and assimilation of the drug into the body system. The SEM-EDX study confirmed the presence of Ce, OO, Si, S, Al and HgM. FTIR analysis of

ORIGINAL ARTICLE

July-Aug 2018

Abhra Sindoora shows organic compounds with functional groups like amines, Alkynes, Bromide, Iodide etc. The XRD result of the Abhra Sindoora shows compound name cinnabar, Chemical formula Hg_{3.00}S_{3.00} in hexagonal crystal system. EDXRF study confirmed the presence of S, Br, Hg, and trace elements like K, Ca, Ti, Mn, and Fe.

CONCLUSION

Abhra Sindoora can be prepared in 48 hours by following gradual rise of temperature i.e. 16 hours each of Mridhuagni (120°-250°) Madhyamagni (250°-450°) Tivragni (450°-650°) stages with 26% yield Abhra Sindoora is a mercurial compound possessing Hg_{3.00}S_{3.00} hexagonal crystal structure with Hg (32.27%) and S (64.8%) as major elements and K, Ca, Ti, Mn, Fe and Br as minor elements.

REFERENCES

- Sri Pandita Viswanatha Dwivedi Vaidya Rachita Rasendra Sambhava, Publishers Krishna Das Academy – Varanasi, reprinted 1997, 4th Patala, Sloka 38-39,P.NO. 483
- Madhava, Ayurveda Prakasha, 1/137, Chaukhamba Bharati Academy, Varanasi, 2007; 80-1
- Sri Pandita Viswanatha Dwivedi Vaidya Rachita Rasendra Sambhava, Publishers Krishna Das Academy – Varanasi, reprinted 1997, 4th Patala, Sloka 38-39,P.NO. 483
- Singh SK, Chaudhary AK, Rai DK, Rai SB. Preparation and Characterization of a mercury based Indian traditional drug Rasasindo or. Indian J Tradit Knowl 2009;8:346-57
- Dr.K.Raghunathan, Pharmacopoeial Standards for Ayurvedic Formulations, 1stEdn, Delhi, published by CCRIM & H, 1976, prologue.
- Anonymous-The Ayurvedic Formulary of India, second revised English edition, Govt. of INDIA Ministry of Health and Family Welfare, Department of Indian Systems of Medicine and Homeopathy, NEW DELHI, Published by The Controller of Publications Civil Lines Dehli, 2003, Part-1, 18th Section, 230pp.
- Sri.Vagbhatacharya, Rasaratna samucchaya, edited by Dattatreya Ananth Kulkarni, New Delhi, Meherchaand

- Lachamandas publications, ,1998,10th chapter, 48-50th verse, 187pp.
- Pranacharya Sadananda Sharma virachita, Rasa Tarangini, Hindi translation, edited by Pandit Kashinath Shastri, 11thEdn Varanasi, Motilal banarasidasa Publication, reprint 2004, 5th Taranga, 38-42stverse, 82pp.
- Pranacharya Sadananda Sharma virachita, Rasa Tarangini, Hindi translation, edited by Pandit Kashinath Shastri, 11thEdn Varanasi, Motilal banarasidasa Publication, reprint 2004, 5th Taranga, 38-42stverse, 82pp.
- Acharya Shri Madhava, Ayurveda Prakasha, Hindi commentaries, edited by Vaidya Vachaspati Shri Gulrajsharma Mishra, Varanasi, Chaukhambha Bharati Academy publication, reprint 1999, 2nd chapter, 19th verse, 260pp.
- Sri Pandita Viswanatha Dwivedi Vaidya Rachita Rasendra Sambhava, Publishers Krishna Das Academy – Varanasi, reprinted 1997, 4th Patala, Sloka 38-39,P.NO. 483
- Sri Pandita Viswanatha Dwivedi Vaidya Rachita Rasendra Sambhava, Publishers Krishna Das Academy – Varanasi, reprinted 1997, 4th Patala, Sloka 38-39,P.NO. 483
- Sadananda Sharma, Rasa Tarangini, Edited by Kasinatha Shastri, 11thEdition, Varanasi, Motilal Banarasi Das publication, 1979, 4th Taranga, 53rd shloka, 60 pp.
- Sri Pandita Viswanatha Dwivedi Vaidya Rachita Rasendra Sambhava, Publishers Krishna Das Academy – Varanasi, reprinted 1997, 4th Patala, Sloka 38-39,P.NO. 483
- Sri Pandita Viswanatha Dwivedi Vaidya Rachita Rasendra Sambhava, Publishers Krishna Das Academy – Varanasi, reprinted 1997, 4th Patala, Sloka 38-39,P.NO. 483
- Sri Pandita Viswanatha Dwivedi Vaidya Rachita Rasendra Sambhava, Publishers Krishna Das Academy – Varanasi, reprinted 1997, 4th Patala, Sloka 38-39,P.NO. 483
- Sri Pandita Viswanatha Dwivedi Vaidya Rachita Rasendra Sambhava, Publishers Krishna Das Academy – Varanasi, reprinted 1997, 4th Patala, Sloka 38-39,P.NO. 483

- Pranacharya Sadananda Sharma virachita, Rasa Tarangini, Hindi translation, edited by Pandit Kashinath Shastri, 11thEdn Varanasi, Motilal banarasidasa Publication, reprint 2004, 5th Taranga, 38-42stverse, 82pp.
- 19. Anonymous-The Ayurvedic Formulary of India, second revised English edition, Govt. of INDIA Ministry of Health and Family Welfare, Department of Indian Systems of Medicine and Homeopathy , NEW DELHI, Published by The Controller of Publications Civil Lines Dehli, 2003, Part-1, 18th Section , 230pp.
- 20. Anonymous-The Ayurvedic Formulary of India, second revised English edition, Govt. of INDIA Ministry of Health and Family Welfare, Department of Indian Systems of Medicine and Homeopathy , NEW DELHI, Published by The Controller of Publications Civil Lines Dehli, 2003, Part-1, 18th Section , 230pp.
- 21. Acharya Shri Madhava, Ayurveda Prakasha, Hindi commentaries, edited by Vaidya Vachaspati Shri Gulrajsharma Mishra, Varanasi, Chaukhambha Bharati Academy publication, reprint 1999, 2nd chapter, 19th verse, 260pp.

- Anonymus, Rasatantrasara va Sidhaprayoga Sangraha,
 17th Edition, Rajasthan, Krishna Gopala Ayurveda
 Bhavana, 2006, volume 1, 264pp
- Sri Pandita Viswanatha Dwivedi Vaidya Rachita Rasendra Sambhava, Publishers Krishna Das Academy – Varanasi, reprinted 1997, 4th Patala, Sloka 38-39.P.NO. 483
- 24. Sri Pandita Viswanatha Dwivedi Vaidya Rachita Rasendra Sambhava, Publishers Krishna Das Academy – Varanasi, reprinted 1997, 4th Patala, Sloka 38-39,P.NO. 48

How to cite this article: Dr. Jyothi B, Dr. M.V. Sobagin, Dr. M.C. Patil. Pharmaceutico- Analytical Study of Abhra Sindoora. J Ayurveda Integr Med Sci 2018;4:63-78.

http://dx.doi.org/10.21760/jaims.v3i4.13286

Source of Support: Nil, **Conflict of Interest:** None declared.